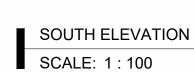
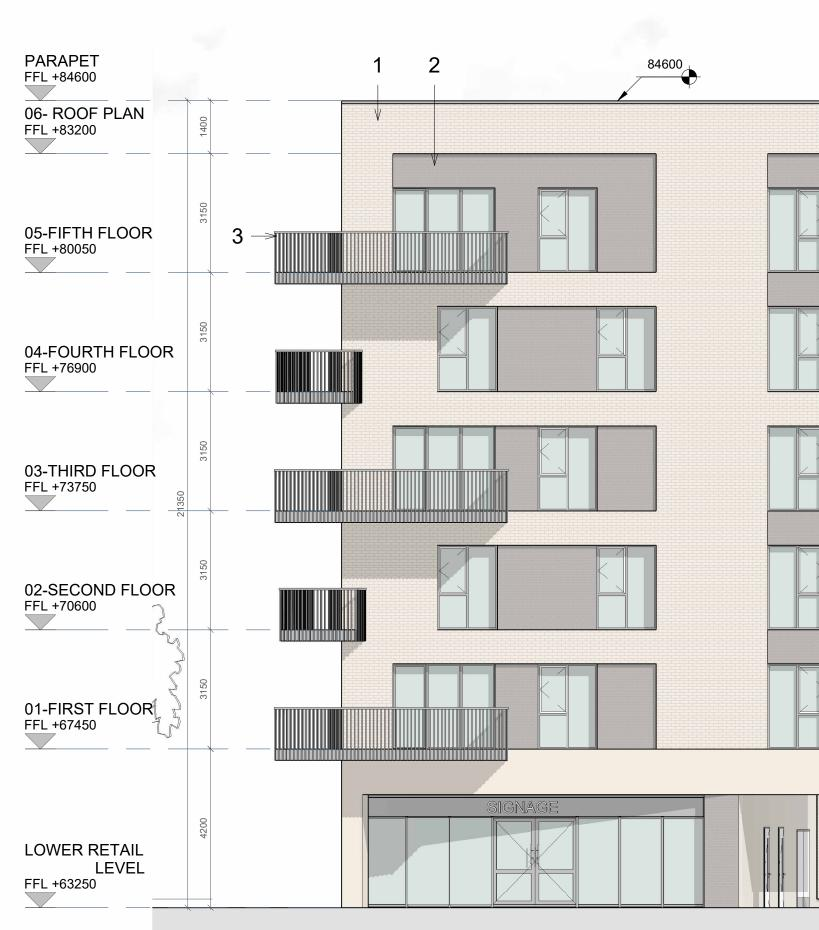



SECTION B-B SCALE: 1 : 100

4200		SIGNAGE		
PARAPET FFL +84600				
06- ROOF PLAN FFL +83200	1400			
05-FIFTH FLOOR FFL +80050	3150		BEDROOM 1 UNIT 17-501 77.8m ² 88	HALL
04-FOURTH FLOOR FFL +76900	3150		BEDROOM 1 <u>UNIT 17-401</u> 77.8m ²	HALL
03-THIRD FLOOR FFL +73750	3150		BEDROOM 1 <u>UNIT 17-303</u> 77.8m ²	HALL
02-SECOND FLOOR FFL +70600	al March		BEDROOM 1 UNIT 17-208 77.8m ²	HALL
01-FIRST FLOOR FFL +67450	3150		BEDROOM 1 <u>UNIT 17-108</u> 77.8m ²	HALL g
CORE TWO ENTRANCE FFL +63475			METER ROOM	COMMS ROOM







		84600		PARAPET FFL +84600
				06- ROOF PLAN FFL +83200
		ST HALL KITCHEN/LIVING/DINING UNIT 17-501 77.8m ²	KITCHEN/LIVING/DINING * UNIT 17-502 108.7m ²	05-FIFTH FLOOR FFL +80050
		ST HALL KITCHEN/LIVING/DINING UNIT 17-401 77.8m ²	KITCHEN/LIVING/DINING * <u>UNIT 17-402</u> 108.7m ²	04-FOURTH FLOOR FFL +76900
		ST HALL KITCHEN/LIVING/DINING UNIT 17-303 77.8m ²	KITCHEN/LIVING/DINING * <u>UNIT 17-304</u> 108.7m ²	03-THIRD FLOOR FFL +73750
UNIT 17-208 58.8m ² 49.9m ² 58.8m ² 49.9m ² 58.8m ²	HALL KITCHEN/LIVING/DINING UNIT 17-210 50.4m ²	ST HALL KITCHEN/LIVING/DINING UNIT 17-211 77.8m ²	KITCHEN/LIVING/DINING * <u>UNIT 17-212</u> 108.7m ²	02-SECOND FLOOR FFL +70600
UNIT 17-108 58.8m ² 49.9m ² 500 500 500 500 500 500 500 50	HALL KITCHEN/LIVING/DINING UNIT 17-110 50.4m ²	ST HALL KITCHEN/LIVING/DINING UNIT 17-111 77.8m ²	KITCHEN/LIVING/DINING KITCHEN/LIVING/DINING	01-FIRST FLOOR FFL +67450
ART AND CULTURAL SPACE		COMMS ROOM		LOWER RETAIL LEVEL FFL +63250

APARTMENT TYPE

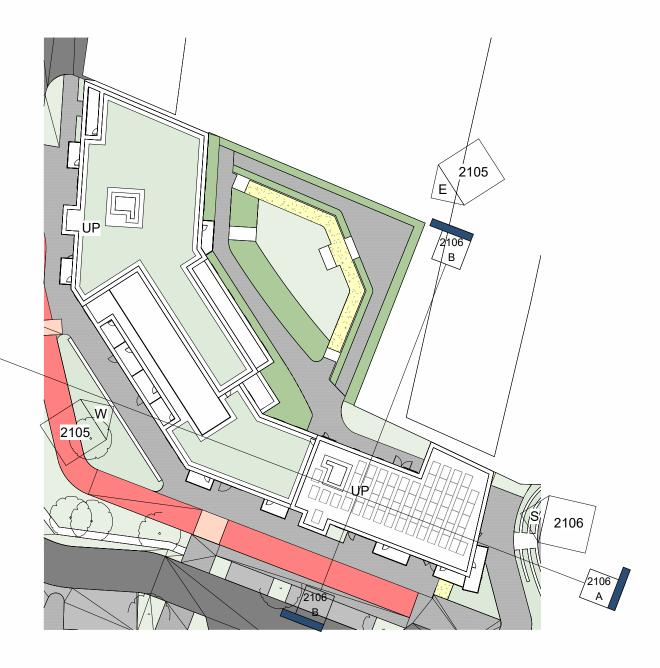
- 1 BED APARTMENT TYPE
- 1 BED APARTMENT TYPE
- 1 BED APARTMENT TYPE

GENERAL NOTES DO NOT SCALE FROM DRAWINGS. WORK TO FIGURED DIMENSIONS ONLY. ARCHITECT TO BE NOTIFIED OF ANY DISCREPANCIES.

THIS DRAWING TO BE READ IN CONJUNCTION WITH ALL ARCHITECT'S DRAWINGS, SPECIFICATIONS CONSULTANT'S DESIGN TEAM DRAWINGS AND SPECIFICATIONS.

_____ NOTES:

- PLEASE REFER TO MALONE O'REGAN CONSULTING ENGINEERS FOR ALL STRUCTURAL DRAWINGS AND DETAILS
- PLEASE REFER TO SEMPLE MCKILLOP CONSULTING ENGINEERS DRAWINGS FOR ALL MECHANICAL & ELECTRICAL DETAIL FOR THE FOLLOWING:
- All proposed Mechanical Ventilation details
 AOV's min clear opening 1,5m² to specialist details
 SVP drop locations & details
 Electrical layout & Lift Services specification
 Fire detection system specification & details throughout
 Escape lighting specification & details & exit signage
- IMPORTANT NOTE: PLEASE REFER TO MITCHEL+ ASSOCIATES DRAWINGS/ REPORT FOR LANDSCAPING DETAILS
- MATERIALS AND FINISHES:
- 1- LIGHT BUFF BRICK 2- CONTRASTING DARK BRICK 3- METAL BALCONY-COLOUR TO MATCH METAL GOODS 4- METAL GATE-COLOUR TO MATCH METAL GOODS 5- WHITE RENDER

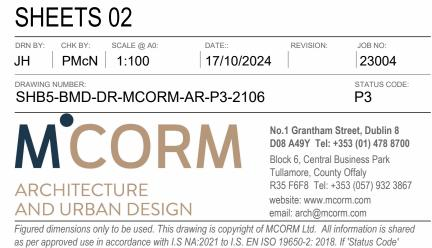


REV	DATE	DESCRIPTION	Issued I
REV	/ISIONS		

FOR PLANNING

NDFA On behalf of Dublin City Council PROJECT TITLE
SHB 5 BMD, Ballymun, Dublin 11

DRAWING TITLE: SITE 17- ELEVATIONS/ SECTIONS



above is empty, this information has been shared as Status Code S0 - Work in Progress (WIP) / Draft.